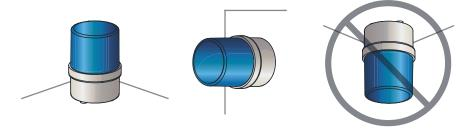
PRODUCT INSTALLATION DIRECTION



Install the product in accordance with the manual. Otherwise rainwater or moisture may penetrate into the product.

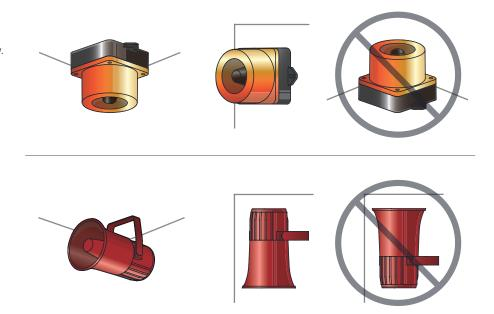
· BEACON/SIGNALING LIGHT

Power cord inlet part shall not be facing the sky.



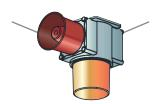
· ELECTRONIC SOUNDER /SIGNAL HORN

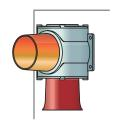
Sounder part shall not be facing the sky.



· HEAVY-DUTY & EXPLOSION PROOF SIGNALINGS

Sounder part shall not be facing the sky.








· SIGNAL TOWER LIGHTS

Power cord inlet part shall not be facing the sky.



 \divideontimes For products with a protection rating of less than IPX4, please install it vertically.